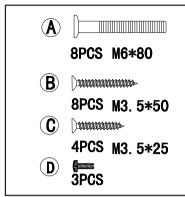
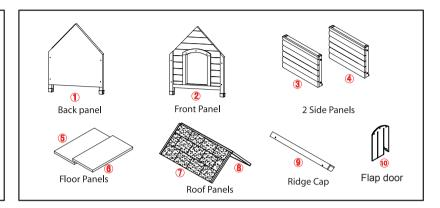
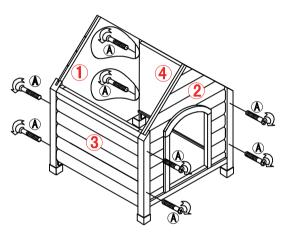
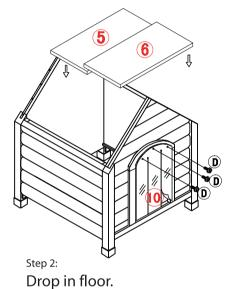
DOG HOUSE ASSEMBLY INSTRUCTION

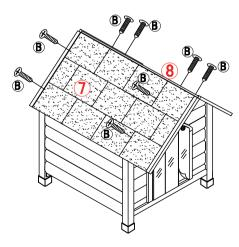




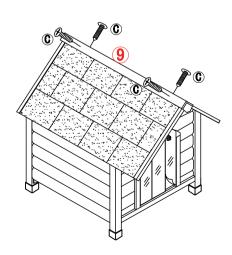


Step 1: Secure Side Panels with bolts and nuts.





Step 3: Attach roofs and secure with screws.



Step 4
Secure ridge cap onto roof with screws and attach flapdoor on the door.